JAMAL MOHAMED COLLEGE (AUTONOMOUS)

DEPARTMENT OF COMPUTER APPLICATIONS

TRICHY-20.

SEMESTER - VI: CORE XV: SOFTWARE ENGINEERING Course Code: 20UCA6CC15

UNIT-4

Software testing fundamentals – White-box testing – Basis-path testing – Control structure testing – Black-box testing – Validation testing – System testing.

TOPIC-1 SOFTWARE TESTING FUNDAMENTALS:-

- \checkmark Testing presents an interesting anomaly for the software engineer.
- \checkmark During earlier software engineering activities, the engineer attempts to build software from an abstract concept to a tangible product.
- \checkmark In fact, testing is the one step in the software process that could be viewed (psychologically, at least) as destructive rather than constructive.

Here, we discuss about the following:-

- 1. Testing Objectives
- 2. Testing Principles
- 3. Testability

Testing Objectives:-

- 1. Testing is a process of executing a program with the intent of finding an error.
- 2. A good test case is one that has a high probability of finding an as-yet undiscovered error.
- 3. A successful test is one that uncovers an as-yet-undiscovered error.

Testing Principles:-

Before applying methods to design effective test cases, a software

engineer must understand the basic principles that guide software testing.

- 2. Tests should be planned long before testing begins.
- 3. The Pareto principle applies to software testing. Stated simply, the Pareto principle implies that 80 percent of all errors uncovered during testing will likely be traceable to 20 percent of all program components. The problem, of course, is to isolate these suspect components and to thoroughly test them.
- Testing should begin "in the small" and progress toward testing "in the large."
- 5. Exhaustive testing is not possible.
- To be most effective, testing should be conducted by an independent third party.

Testability:-

<u>ዯዯዯዯዯዯዯዯዯዯዯዯዯዯዯዯዯዯዯዯዯዯዯዯዯዯዯዯዯዯ</u>

Software testability is the degree to which a software system / software module / software requirement – or design document which supports testing in a given test context.

The following are the characteristics that lead to testable software. They are:-

- a. Operability means "The better it works, the more efficiently it can be tested."
- b. Observability means "What you see is what you test."
- c. Controllability means "The better we can control the software, the more the testing can be automated and optimized."
- d. Decomposability means "By controlling the scope of testing, we can more quickly isolate problems and perform smarter retesting."

g. Understand ability means "The more information we have, the smarter we will test."

Attributes of a good test:-

- 1. A good test has a high probability of finding an error. To achieve this goal, the tester must understand the software and attempt to develop a mental picture of how the software might fail.
- 2. A good test is not redundant. Testing time and resources are limited. There is no point in conducting a test that has the same purpose as another test.
- 3. A good test should be "best of breed". In a group of tests that have a similar intent, time and resource limitations may mitigate toward the execution of only a subset of these tests.
- 4. A good test should be neither too simple nor too complex.

TOPIC-2 WHITE BOX TESTING:-

White-box testing, sometimes called glass-box testing is a test case design method that uses the control structure of the procedural design to derive test cases.

White box testing techniques analyze the internal structures the used data structures, internal design, code structure and the working of the software rather than just the functionality as in black box testing. It is also called glass box testing or clear box testing or structural testing.

Using white-box testing methods, the software engineer can derive test cases that (1) Guarantee that all independent paths

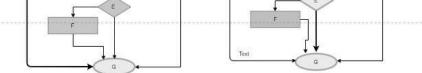
within a module have been exercised at least once.

(2) Exercise all logical decisions on their true and false sides.

- to the probability that a program path will be executed.
- We often believe that a logical path is not likely to be executed when, in fact, it may be executed on a regular basis.
- Typographical errors are random.

White Box Testing techniques:-

1. Statement coverage: In this technique, the aim is to traverse all statement at least once. Hence, each line of code is tested. In case of a flowchart, every node must be traversed at least once. Since all lines of code are covered, helps in pointing out faulty code.



2. Branch Coverage: In this technique, test cases are designed so that each branch from all decision points is traversed at least once. In a flowchart, all edges must be traversed at least once.

- **3. Condition Coverage:** In this technique, all individual conditions must be covered as shown in the following example:
 - a. READ X, Y

キャャャャ

- b. IF(X == 0 || Y == 0)
- c. PRINT '0'

In this example, there are 2 conditions: X == 0 and Y == 0. Now, test these conditions get TRUE and FALSE as their values. One possible example would be:

- #TC1 X = 0, Y = 55
- #TC2 X = 5, Y = 0
- **4. Multiple Condition Coverage:** In this technique, all the possible combinations of the possible outcomes of conditions are tested at least once. Let's consider the following example:
 - a. READ X, Y
 - b. IF(X == 0 || Y == 0)
 - c. PRINT 'O'
 - #TC1: X = 0, Y = 0
 - #TC2: X = 0, Y = 5
 - #TC3: X = 55, Y = 0
 - #TC4: X = 55, Y = 5

Hence, four test cases required for two individual conditions. Similarly, if there are n conditions then 2ⁿ test cases would be required.

Advantages of White box testing:-

- White box testing is very thorough as the entire code and structures are tested.
- ✓ It results in the optimization of code removing error and helps in

removing extra lines of code.

t can start at an earlier stage as it doesn't require any interface as in **7**



Easy to automate.

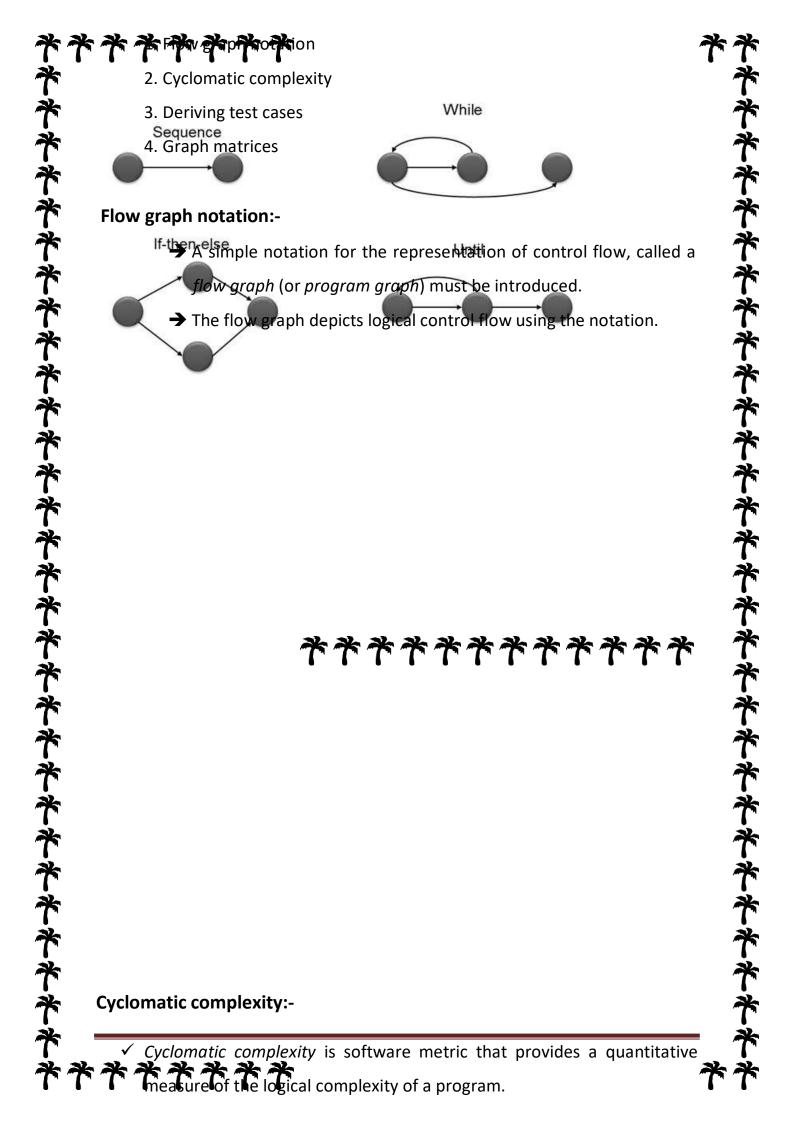
Disadvantages of White box testing:-

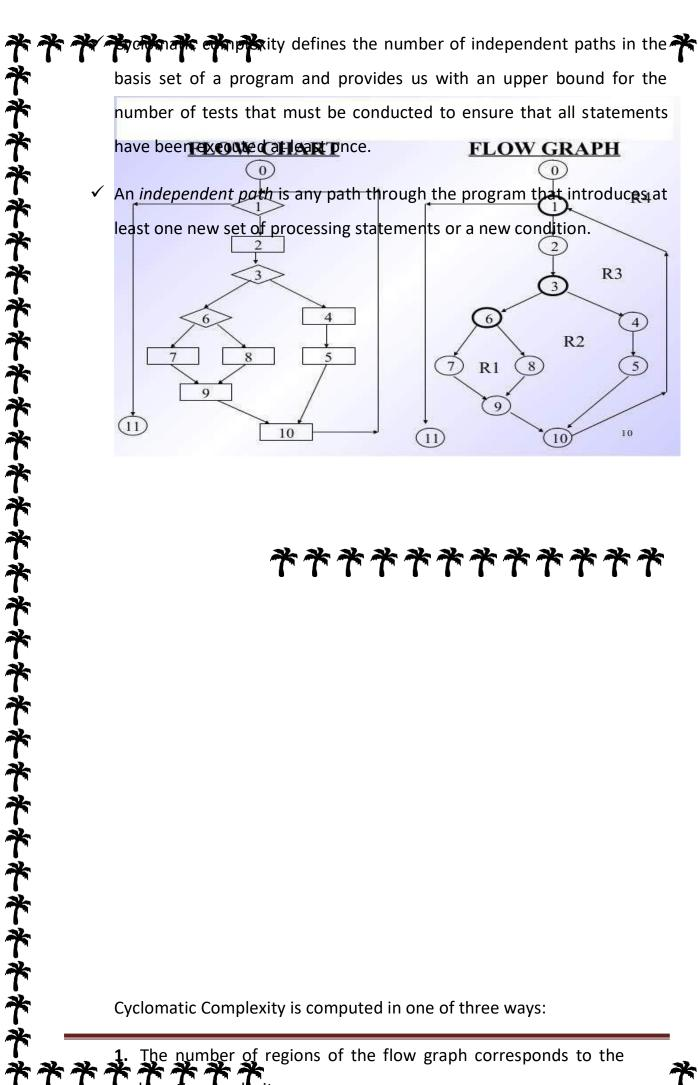
- ✓ Main disadvantage is that it is very expensive.
- Redesign of code and rewriting code needs test cases to be written again.
- Testers are required to have in-depth knowledge of the code and programming language as opposed to black box testing.
- Missing functionalities cannot be detected as the code that exists is tested.
- ✓ Very complex and at times not realistic.

TOPIC-3 BASIS PATH TESTING:-

- Basis path testing is a white-box testing technique first proposed by Tom McCabe.
- The basis path method enables the test case designer to derive a logical complexity measure of a procedural design and use this measure as a guide for defining a basis set of execution paths.
- ✓ Test cases derived to exercise the basis set are guaranteed to execute every statement in the program at least one time during testing.

k 🔆 🎢 🎢 a for different basis path testing techniques.





Cyclomatic Complexity is computed in one of three ways:

The number of regions of the flow graph corresponds to the cyclomatic complexity.

```
V(G) = E - N + 2
```

where E is the number of flow graph edges, N is the number of flow graph nodes.

3. Cyclomatic complexity, V(G), for a flow graph, G, is also defined as

V(G) = P + 1 where P is the number of predicate nodes contained in the flow graph G.

A predicate node is a node that connects two or more edges.

The cyclomatic complexity can be computed using each of the algorithms just noted:

- 1. The flow graph has four regions.
- **2.** *V*(*G*) = 11 edges _ 9 nodes + 2 = 4.
- **3.** V(G) = 3 predicate nodes + 1 = 4.

Deriving Test cases:-

Graph Matrices

ዯዯዯዯዯዯዯዯዯዯዯዯዯዯዯዯዯዯዯዯዯዯዯዯዯ፟፟

The basis path testing method can be applied to a procedural design or to source code.


The following steps can be applied to derive the basis set:

1. Using the design or code as a foundation, draw a corresponding flow graph.

2. Determine the cyclomatic complexity of the resultant flow graph.

3. Determine a basis set of linearly independent paths.

4. Prepare test cases that will force execution of each path in the basis set.



ዯዯዯዯዯዯዯዯዯዯዯዯዯዯዯዯዯዯዯዯዯዯዯዯዯዯ

TOPIC-4 CONTROL STRUCTURE TESTING

Control structure testing is used to increase the coverage area by testing various control structures present in the program.

The different types of testing performed under control structure testing are as follows:-

- **1.** Condition Testing
- 2. Data Flow Testing
- 3. Loop Testing

Condition testing:-

- \checkmark Condition testing is a test cased design method, which ensures that the logical condition and decision statements are free from errors.
- \checkmark The errors present in logical conditions can be incorrect Boolean operators, missing parenthesis in a Boolean expression, error in relational operators, arithmetic expressions, and so on.
- ✓ A relational expression takes the form

E1 <relational-operator> E2

Where E1 and E2 are arithmetic expressions and <relational-operator> is one of the following: $\langle , \leq , =, \neq$ (non equality), \rangle , or \geq .

A compound condition is composed of two or more simple conditions, Boolean

A condition without relational expressions is referred to as a *Boolean* expression.

The types of errors in a condition include the following:-

Boolean operator error (incorrect/missing/extra Boolean operators).

- Boolean variable error.
- Boolean parenthesis error.
- Relational operator error.
- Arithmetic expression error.

Example-1:-

ዯ፟፝፝ዯ፟፝፝ዯ፟፝፝፝፝ዯ፟፝፝፝፝፝፝፝፝፝፝፝ ፝

 $C_1 : B_1 \& B_2$

Where $B_1 \& B_2$ are Boolean variables.

Example-2:-

 C_2 : B_1 & ($E_3 = E_4$)

Where B_1 is a Boolean expressions and E_3 and E_4 are Arithmetic expressions.

Example-3:-

 $C_3: (E_1 > E_2) \& (E_3 = E_4)$

Where E1, E2, E3, and E4 are Arithmetic expressions.

Data Flow Testing:-

The data flow test method chooses the test path of a program based on the locations of the definitions and uses all the variables in the program.

For example, with S as its statement number.

DEF (S) = {X | Statement S has a definition of X}

Following are the types of loops:-

a) Simple Loop – The following set of test can be applied to simple loops, where the maximum allowable number through the loop is n.

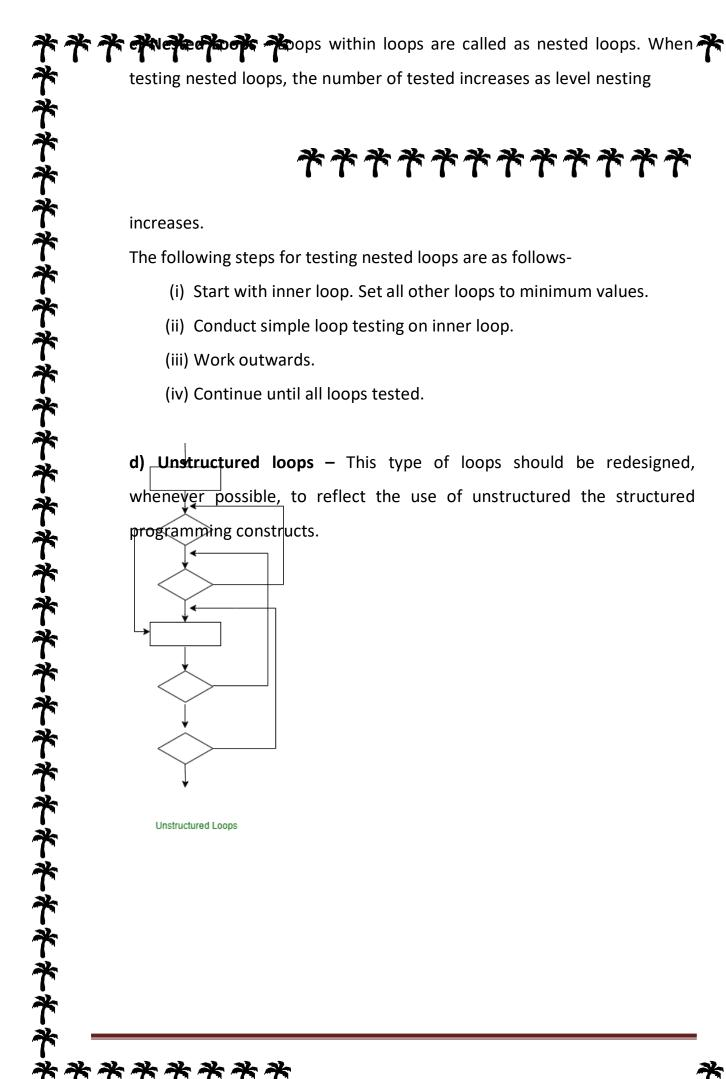
Skip the entire loop Traverse the loop only once. 2. **3**. Traverse the loop two times.

SIMPLE LOOPS

- 4. Make p passes through the loop where p < n.
- Traverse the loop n_n1, n, n+1 times. 5.

b) Concatenated Loops / If loops are not dependent on each other, contact loops can be tested using the approach used in simple loops. if the loops, are interdependent, the steps are followed in nested loops.

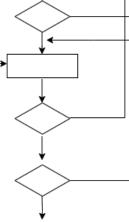
Concatenated Loor



The following steps for testing nested loops are as follows-

- (i) Start with inner loop. Set all other loops to minimum values.
- (ii) Conduct simple loop testing on inner loop.
- (iii) Work outwards.
- (iv) Continue until all loops tested.

d) Unstructured loops - This type of loops should be redesigned, whenever possible, to reflect the use of unstructured the structured programming constructs.



Unstructured Loops

オオオオオ

TOPIC-5 BLACK BOX TESTING

- Black-box testing, also called behavioural testing, focuses on the functional requirements of the software.
- That is, black-box testing enables the software engineer to derive sets of input conditions that will fully exercise all functional requirements for a program.
- Black-box testing is not an alternative to white-box techniques.
- * Rather, it is a complementary approach that is likely to uncover a different class of errors than white-box methods.
- Black-box testing attempts to find errors in the following categories: (1) incorrect or missing functions, (2) interface errors, (3) errors in data structures or external data base access, (4) behaviour or performance errors, and (5) initialization and termination errors.


Techniques of Black Box Testing:-

- ١. Graph based testing method
- ΙΙ. Equivalence Partitioning
- 111. **Boundary Value Analysis**
- IV. **Comparison Testing**
- V. Orthogonal Array Testing

Graph based testing method:-

 \checkmark The Graph based testing method involves a graph drawing that depicts the link between the causes (inputs) and the effects (output), which trigger the effects.

キャャャャ



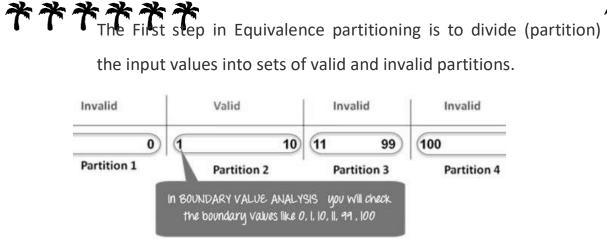
- This testing utilizes different combinations of output and inputs.
- **Equivalence Partitioning** It is a helpful technique to understand the software's functional performance, as it visualizes the flow of inputs and outputs in a lively fashion.

Equivalence Partitioning / Equivalence Class Partitioning:-

- **Equivalence partitioning is a black-box testing technique** that applies to all levels of testing.
- The idea behind the technique is to divide a set of test conditions into sets that can be considered as same. Invalid Partition (IP) Valid Partition (VP) gr Invalid Partition (IP) Parti * sually happens for test objects, which includes inputs,
- outputstere meeting values, time-related values, and for interface VP 2 VP 3 parameters.
- It works on certain assumptions:-

ዯ፟፝፝ዯ፟፝፝፝፝ዯ፟፝፝፝፝ዯ፟፝፝፝፝ዯ፟፝፝፝፝፝፝[፝]፝ ፝ ጞ፟፝፝፝፝፝[፝]

- The system will handle all the test input variations within a partition in the same way.
- If one of the input conditions passes, then all other input conditions within the partition will pass as well.
- If one of the input conditions fails, then all other input conditions within the partition will fail as well.



- ✓ Valid Partitions are values that should be accepted by the component or system under test. This partition is called "Valid Equivalence Partition."
- Invalid Partitions are values that should be rejected by the component or system under test. This partition is called "Invalid Equivalence Partition."

Boundary Value Analysis:-

- Boundary value analysis is a test case design technique that complements equivalence partitioning.
- ✓ BVA extends equivalence partitioning by focusing on data at the "edges" of an equivalence class.
- ✓ BVA helps in testing any software having a boundary or extreme values.

ዯዯዯዯዯዯዯዯዯዯዯዯዯዯዯዯዯዯዯዯዯኯኯኯ፟

Comparison Testing:-

- \checkmark Comparison testing comprises of comparing the contents of files, databases, against actual results. They are capable of highlighting the differences between expected and actual results.
- \checkmark Usually it is performed by comparing different elements side-by-side. From each of the compared elements, two types of data are collected, namely the performance and preference information. Later, they are compared.
- ✓ Comparison testing is also called as "Back-to-Back testing".

Orthogonal Array Testing:-

Orthogonal array testing is a systematic and statistical way of a black box testing technique used when number of inputs to the application under test is small but too complex for an exhaustive testing.

The following are the characteristics of Orthogonal Array Testing:-

- OAT is a systematic and statistical approach to pair wise interactions.
- Executing a well-defined and a precise test is likely to uncover most of the defects.
- 100% Orthogonal Array Testing implies 100% pair wise testing.

Example:-

If we have 3 parameters, each can have 3 values then the possible Number of tests using conventional method is $3^3 = 27$ while the same using OAT, it boils down to 9 test cases.

Black box Testing is used to test software without knowing the internal structure of the software	White Box Testing is performed after knowing the internal structure of the software
Carried out by testers	Performed by developers
Does not require programming knowledge	Requires programming knowledge
Requires implementation knowledge	Does not require implementation knowledge
Higher level testing	Lower level testing
Consumes less time High Level Design	User acceptance Testing Consumes a lot of time System Testing
Done in the trial and error method	Data domains and boundaries can be tested Unit Testing
Not suitable for algorithm testing	Suitable for algorithm testing

TOPIC-6 VALIDATION TESTING

Validation Testing ensures that the product actually meets the client's

needs.

Are we building the right product?

Activities involved in validation:

- a. Black box testing
- b. White box testing
- c. Unit testing
- d. Integration testing

Here, we should understand the following three concepts.

- 1. Validation Test Criteria
- 2. Configuration Review
- 3. Alpha and Beta Testing

Validation Test Criteria:-

After each validation test case has been conducted, one of two possible conditions exists:-

- The function or performance characteristics conform to specification and are accepted.
- A deviation from specification is uncovered and a *deficiency list* is created.

Configuration Review:

* * * An important element of the validation process is a configuration *

✓ The configuration review, so	metimes called an <i>audit</i>	
oha and Beta Testing:-		
Alpha Testing	Beta Testing	
1. Alpha testing involves both the	1. Beta testing commonly uses	
white box and black box testing.	box testing.	
2. Alpha testing is performed by	2. Beta testing is performe	
testers who are usually internal	clients who are not part of th	
employees of the organization.	organization.	
3. Alpha testing is performed at	3. Beta testing is performed a	
developer's site.	user of the product.	
4. Reliability and security testing are	4. Reliability, security and robu	
not checked in alpha testing.	are checked during beta testing	
5. Alpha testing ensures the quality	5. Beta testing also concentra	
of the product before forwarding to	the quality of the produc	
beta testing.	collects users input on the pr	
	and ensures that the prod	
of the product before forwarding to beta testing.	ዮ 추 추 추 추 추 추 ready for real time users.	
6. Alpha testing requires a testing	6. Beta testing doesn't requ	
environment or a lab.	testing environment or lab.	
7. Alpha testing may require long	7. Beta testing requires only	

	ready for real time users.
6. Alpha testing requires a testing	6. Beta testing doesn't require a
environment or a lab.	testing environment or lab.
7. Alpha testing may require long	7. Beta testing requires only a few
execution cycle.	weeks of execution.

TOPIC-7 SYSTEM TESTING:-

- System testing is actually a series of different tests whose primary purpose is to fully exercise the computer-based system.
- SYSTEM TESTING is a level of testing that validates the complete and fully integrated software product. The purpose of a system test is to evaluate the end-to-end system specifications.
- The various types of system testing is as follows:-
 - 1. Recovery testing
 - 2. Security testing
 - 3. Stress testing
 - 4. Performance testing

Recovery testing:-

- *Recovery testing* is a system test that forces the software to fail in a variety of ways and verifies that recovery is properly performed.
- ✓ If recovery is automatic (performed by the system itself), reinitialization,

check pointing mechanisms, data recovery, and restart are evaluated for

(MTTR) is evaluated to determine whether it is within acceptable limits.

Security testing:-

- Security testing attempts to verify that protection mechanisms built into a system will, in fact, protect it from improper penetration.
- ✓ Security Testing is a type of Software Testing that uncovers vulnerabilities of the system and determines that the data and resources of the system are protected from possible intruders.
- It ensures that the software system and application are free from any threats or risks that can cause a loss.

Stress testing:-

- Stress Testing is a type of Software Testing that verifies the stability & reliability of the system.
- ✓ This test mainly measures the system on its robustness and error handling capabilities under extremely heavy load conditions.
- Stress Testing is done to make sure that the system would not crash under crunch situations.

Performance testing:-

- Performance testing is the process of determining the speed, responsiveness and stability of a computer, network, software program or device under a workload.
- Performance testing can involve quantitative tests done in a lab, or occur in the production environment in limited scenarios.

MPORTANT QUESTIONS FROM THIS UNIT-4



- 1. Explain the various software testing principles.
- 2. Write short notes on White box testing (or) Explain the different techniques

of White box testing.

- 3. Compare and Contrast Verification and Validation.
- 4. How integration testing could be done? Explain.
- 5. Write a note on System testing (or) How System testing could be done?

PART-C

- 1. Discuss the various basis path testing in detail.
- 2. Elucidate the concept of black box testing in detail.
- 3. Explain about the control structure testing in detail.